

First-Generation Student Outcomes at Graduation Results from the 2020-2021 Graduation Survey

Center for the Study of Student Life

August 2021



INTRODUCTION

The Ohio State University Graduation Survey was first administered in the spring term of 2011 and is administered at the end of each term by the Office of Student Life. The survey gathers information about the experiences, satisfaction and career and education plans of graduating students, as well as their permanent contact information. This report covers the combined results for the 2020-2021 academic year.

The purpose of this report is to examine the outcomes of first-generation students and their non-first-generation peers. For the purposes of this report, non-first-generation students are labeled 'continuing generation.' Of those who responded to the survey, 22.4% (n = 1,731) were first-generation students and 77.6% (n = 6,006) were continuing generation students. Significant differences between the two groups were examined using chi-square analyses.

HIGHLIGHTS

- **85.4%** of first-generation and **86.9%** of continuing generation students indicated that they were either *satisfied* or *somewhat satisfied* with their experience at Ohio State
- **64.0%** of first-generation and **68.5%** of continuing generation students indicated that they either *strongly agreed* or *agreed* that the benefits from attending Ohio State were worth the financial cost
- Only **31.0%** of first-generation students reported that they would graduate with no debt that they are personally responsible for repaying compared to **47.5%** of continuing generation students
- **19.1%** of first-generation and **25.9%** of continuing generation students indicated that they had accepted an employment position as their primary plan after graduation
- **23.0%** of first-generation and **25.5%** of continuing generation students indicated that graduate or professional school was most likely to be their principal activity after graduation

INVITATIONS AND RESPONSE RATES

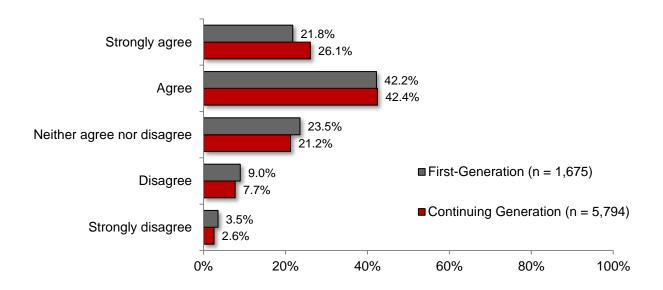
Students who applied to graduate were invited to take the appropriate survey. If students planned to graduate with more than one degree, they received only one invitation. Graduating students from all campuses were invited to take one of the two surveys. A total of 12,046 undergraduate degree recipients were invited to take the survey, and 7,778 responded, for a response rate of 64.6%. Of the undergraduate respondents, 182 earned two bachelor's degrees. Out of the 7,778 respondents, the generation status of 41 students could not be identified. These students were removed from the analyses for this report. Of the remaining 7,737 respondents, 22.4% (n = 1,731) were first-generation students and 77.6% (n = 6,006) were continuing generation students.



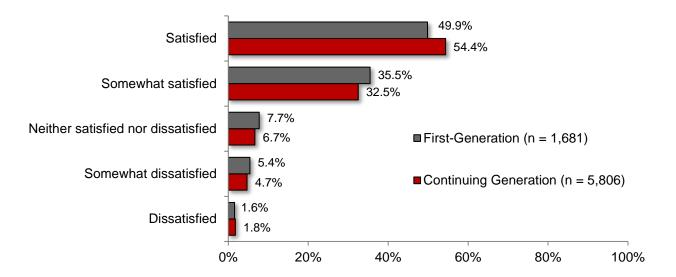
FINDINGS

SATISFACTION

Reflecting back, to what extent do you agree that the benefits you have received from attending Ohio State were worth the financial costs to you and your family?**

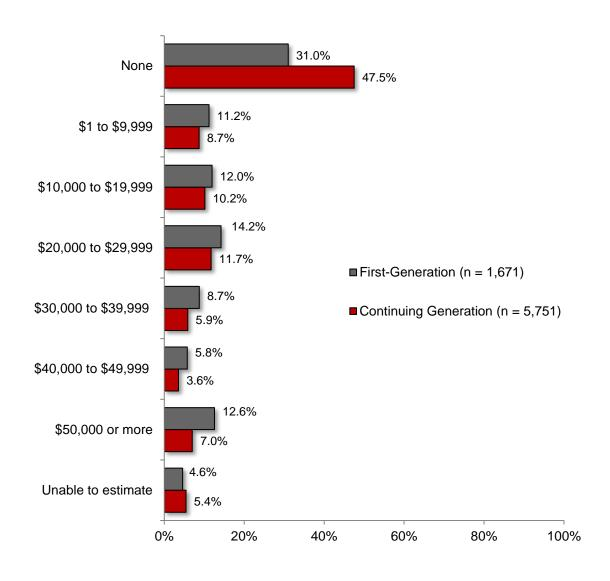


Looking back, how satisfied are you with your experience as a student at Ohio State overall?*





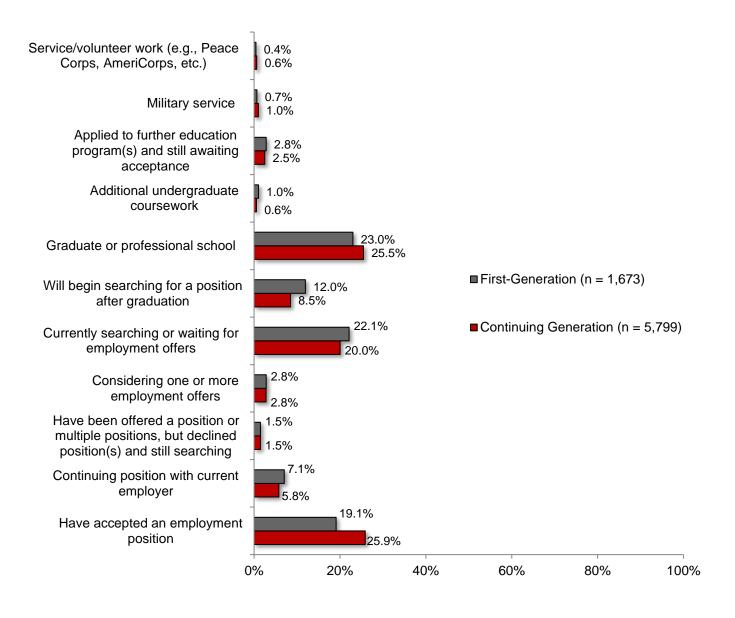
At the time you graduate, approximately what will be the total amount borrowed to finance your education that you are personally responsible for repaying?***





POST-GRADUATION PLANS

Please select which one of the following best describes your PRIMARY postgraduation plans.***



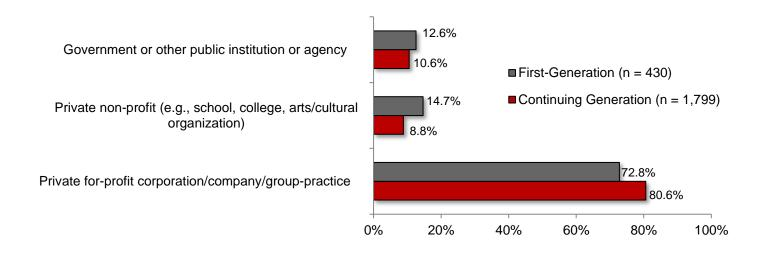
4



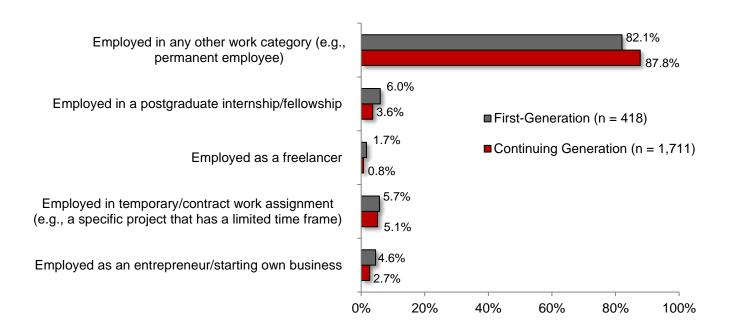
EMPLOYMENT PLANS

Only respondents who reported that they have accepted a position or plan to continue with their current employer were asked the following items.

Which category best matches the organization?***



Please select the category that BEST describes your future position:*



THE OHIO STATE UNIVERSITY

How well do you think Ohio State has prepared you for the job market?**	First-Generation (<i>n</i> = 1,042)	Continuing Generation (<i>n</i> = 3,570)
Very inadequately	2.2%	2.9%
Inadequately	8.0%	6.7%
Neither well nor inadequately (neutral)	20.5%	15.6%
Generally well	46.9%	49.2%
Very well	21.0%	24.3%
Not applicable	1.3%	1.4%

How important have university or college resources been in helping you to find a job?	First-Generation (n = 1,037)	Continuing Generation (<i>n</i> = 3,562)
Not important	22.7%	22.2%
Neither important nor unimportant (neutral)	0.0%	0.0%
Somewhat important	35.7%	37.9%
Very important	20.1%	20.2%
Essential	13.1%	12.6%
Not applicable	8.5%	7.1%

Where or how did you find your job? (Select all that apply)	First-Generation (<i>n</i> = 400)	Continuing Generation (<i>n</i> = 1,717)
Career Fair held at Ohio State	12.8%	16.5%
Career Services office at Ohio State (e.g., Buckeye Careers Network, College-specific career office)	1.8%	3.3%
Company website	15.5%	17.0%
Contact you made on your own*	29.5%	24.4%
Contact you made through peer, family or friend*	11.5%	15.4%
Ohio State faculty or staff referral**	6.0%	3.0%
Ohio State job posting system (i.e., Handshake)*	7.8%	11.9%
Online job search engine (e.g., Monster, Dice, Indeed, CareerBuilder)*	10.0%	6.8%
Recruited	5.3%	5.7%
An offer from an internship	15.5%	19.3%
LinkedIn*	4.3%	7.3%
Facebook or Twitter	0.0%	0.5%
Other social media website	1.0%	0.9%

INTERNSHIPS

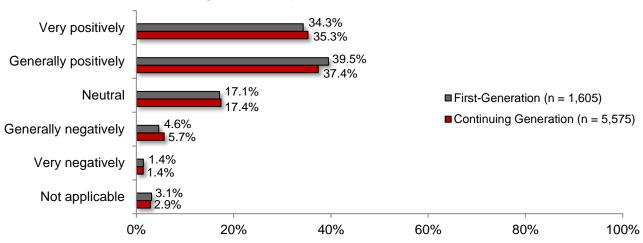
While enrolled in your current degree program, did you complete an internship, job shadow, co-op, practicum or academic major-related work experience?**	First-Generation (<i>n</i> = 1,628)	Continuing Generation (<i>n</i> = 5,616)
Yes	59.8%	67.5%
No	40.2%	32.5%

Only respondents who indicated completing a work experience and receiving a job offer were asked the following question.

Earlier you indicated you had accepted a job offer. Is your accepted position with the same organization where you completed your internship, job shadow, co-op, practicum or academic-major related work experience?	First-Generation (<i>n</i> = 365)	Continuing Generation (<i>n</i> = 1,600)
Yes	43.3%	46.4%
No	56.7%	53.6%



FUTURE EDUCATION



To what extent have your overall undergraduate experiences influenced your plans for graduate or professional studies?

During your time at Ohio State, in which of the following did you participate? (Select all that apply)

